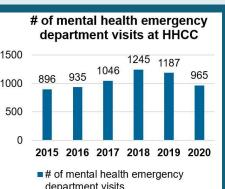
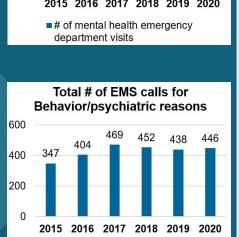
Community Safety & Dufferin Well-Being Plan (2021-2024)





Mental Health & Well-Being



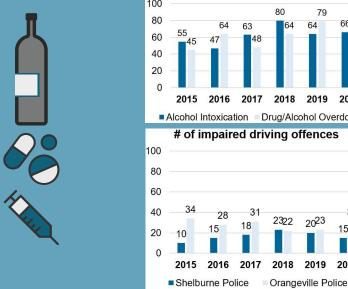
Behavior/psychiatric

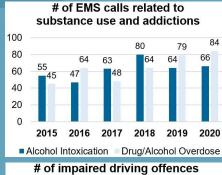
83% of individuals reported their overall mental health is good, very good or excellent (2020)



agree they have access to affordable housing options (2020)

Substance Use & Addiction





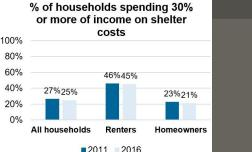
31

15

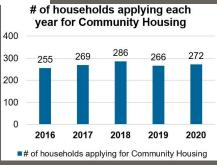
2020

2019

Housing & Homelessness









58% of individuals describe their feeling of belonging to their local community as strong or very strong (2020)

The Impaired/Exceed charge type increased 50% from 2015 to 2020

% of individuals reporting they feel uncomfortable or out of place in their neighbourhood because of their ethnicity, culture, race, skin colour, language, accent. gender, sexual orientation or religion 100%

100 /0	
80%	
60%	
40%	
20%	11%
0%	2020



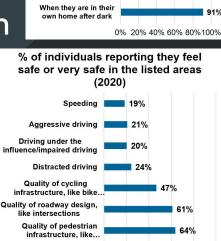
Discrimination, Marginalization & Racism

% of individuals reporting they feel uncomfortable or out of place in their community because of their physical appearance, mental health or other health conditions 100% 80% 60% 40% 16% 20%

2020

0%

Community Safety & Violence Prevention



% of individuals reporting they feel safe or very safe in the listed areas (2020)

31%

0% 20% 40% 60% 80% 100%

54%

Walking alone on unpaved sideroads

Walking alone on trails Walking alone in a rea after dark

Walking alone after dark



82% of residents are satisfied or very satisfied with their personal safety in their community (2020)